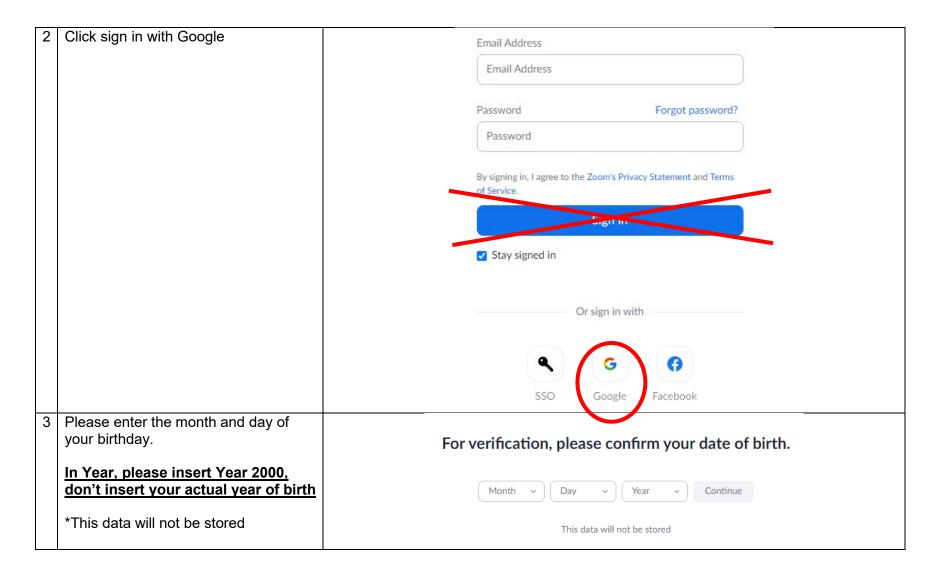
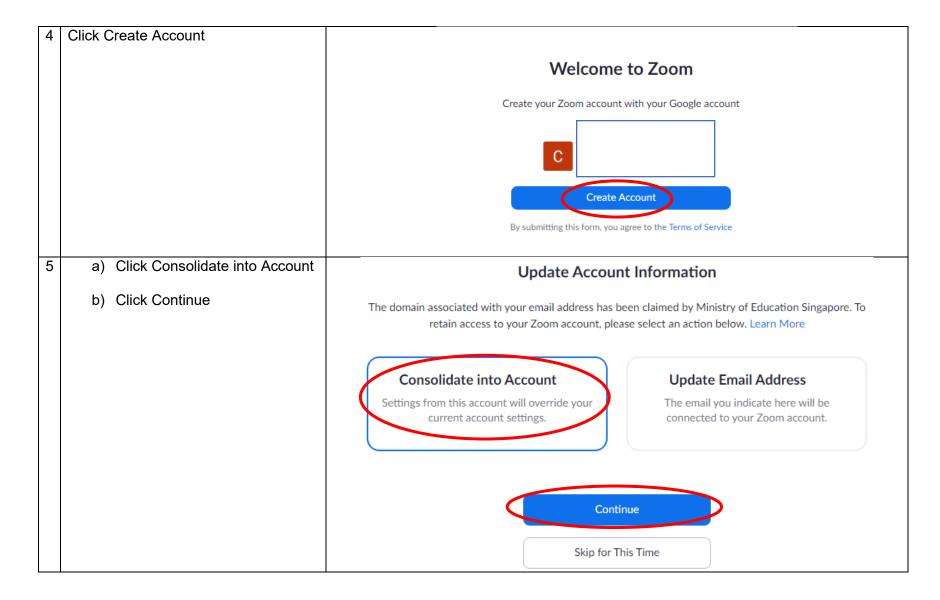

Chung Cheng High School (Yishun) - Zoom Students' Guide

Downloading Zoom application For Windows / Mac a) Go to https://zoom.us/download#client 4meeting b) Download Zoom Client for your computer For chromebooks, go to https://chrome.google.com/webstore/detail/zoom/hmbjbjdpkobdjplfobhljndfdfdipjhg?hl=en **Zoom Registration** a) Open Chrome browser, go to https://zoom.us/ SIGN UP, IT'S FREE HOST A MEETING ▼ SIGN IN JOIN A MEETING b) Click Sign in **Email Address** Email Address Forgot password? Password Password







Pre - Lesson

- a) Login to lesson using Icon Account
- b) User ID (full name in classlist): Full Name@students.edu.sg
- c) If you have forgotten your password, please go to school website -> Useful Link -> Student -> Password Reset
- d) Be mindful of proper online social etiquette:
 - a. Use a quiet room
 - b. Do not talk/text to classmates once you have joined lesson
 - c. Turn off microphone (Tap mic on their screen) unless requested by teacher to turn it on
 - d. Only 1 speaker at all times. i.e. everyone keep quiet when teacher/student is presenting/talking
 - e. Turn on your video unless instructed by teacher to turn it off
- e) Be punctual and login at the assigned schedule

Joining a Lesson		
a) Go to SLS b) On the announcement tab, click on the zoom meeting link	Teacher A is inviting you to a scheduled Zoom meeting. Topic: Zoom Meeting Time: May 4, 2021 03:30 PM Singapore Join Zoom Meeting https://moe-singapore.zoom.us/j/87040967525 Meeting ID: *** **** **** Passcode: *******	

